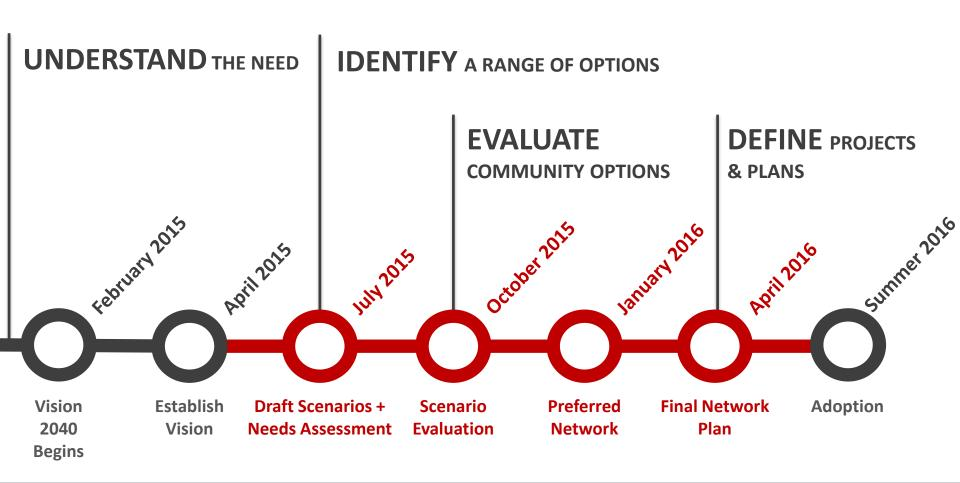


Long Range Plan Update
AAMPO Transportation Policy Board

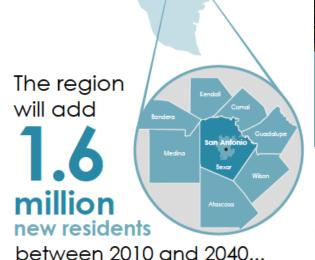


Vision 2040 Key Milestones





Texas is the fastest growing state in the U.S.





...equivalent to 146 new residents arriving each day.





By 2040, Average travel time spent driving per person will

INCREASE

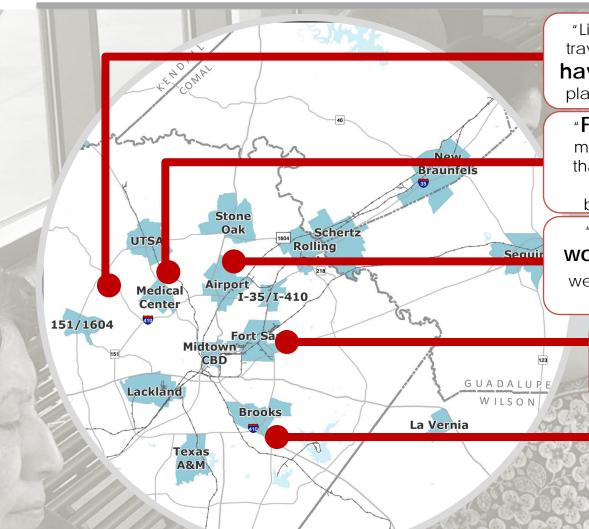
76%

Average travel speed will

DECREASE 35%







"Living on the west side it is very difficult to travel to different parts of the west side w/o **having to transfer** downtown first. These plans look like it would solve that dilemma."

"Frequency is crucial! Knowing that if I miss my bus and won't have to wait more than another 10 or 15 minutes for the next one is what will make the difference between...true widespread adoption."

"In order for San Antonio to become a world class city...I strongly suggest that we incorporate light rail in the near and long term plan."

"**Primo** is a big improvement for San Antonio and would be even better if added to other routes (550/551-Airport)."

"Living on the southeast side, mobility to **City-base** is a priority as this offers many job opportunities/shopping/ entertainment/medical services."



Frequency Reliability

are the **most important**

features of VIA service regardless of respondent demographics.



Transportation Choices (n=3,705)

What do you think will most improve public transportation in the San Antonio region? (% of those who answered the question choosing as top three)



Enhanced Local Service (51%)



Rail Service (49%)



Safe Routes to Transit (43%)



There is **high demand** for

Fixed-Route, High-Capacity service

Nearly one-quarter of the map-based "new route" comments requested rail service between downtown San Antonio and the airport along the US-281/San Pedro Avenue corridor.

The ability to link

Work, Shopping, Entertainment



...via transit or pedestrian access ("live-work-play") was a feature that would make transit a more convenient travel choice for thousands of respondents.



Strong Support for dedicated lanes for transit vehicles







n = 2,402



Support for both focused and widespread investments to the transit system

Frequency

57% of respondents would prefer very high frequency



on the busiest routes over moderate increases on all routes

think VIA should increase frequency somewhat (buses at least every 30 minutes) along most or all routes.

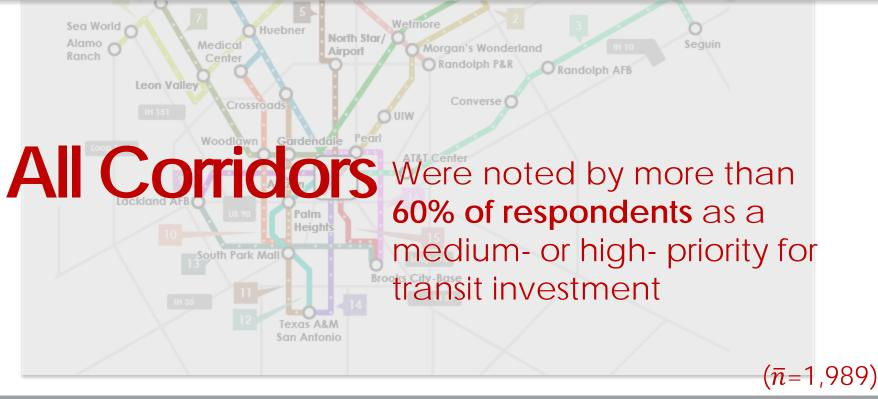
think VIA should provide very high frequency service (buses every 10 minutes) along the busiest routes



n = 2.406



Significant interest in transit investments and expansions of service across the region








































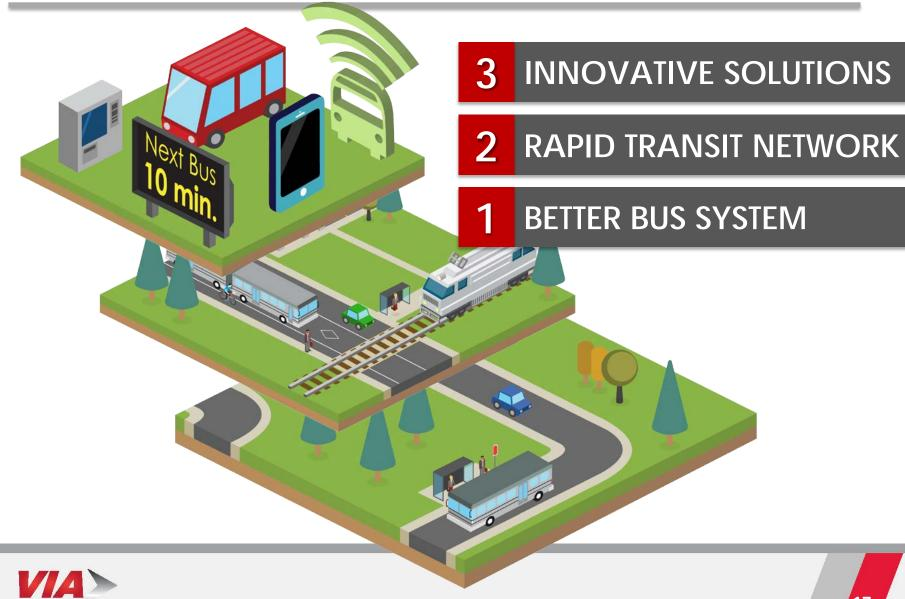








The Vision

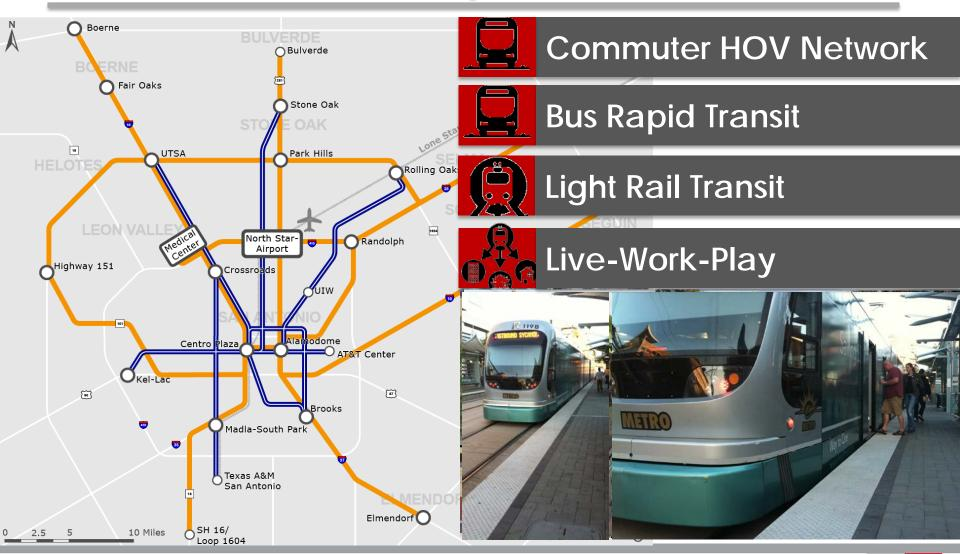


Better Bus System





Rapid Transit Network



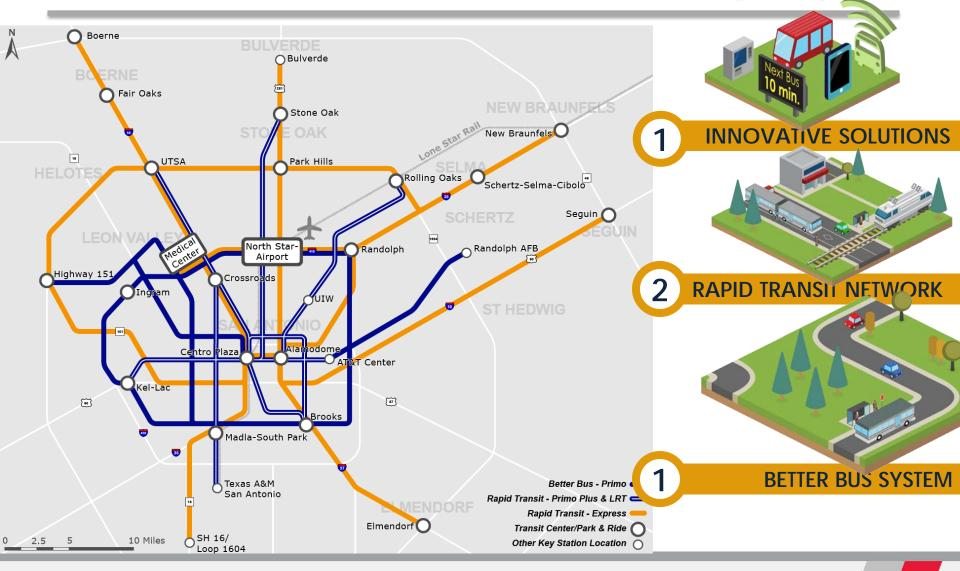


Innovative Solutions





The Vision





Vision 2040 Key Milestones

